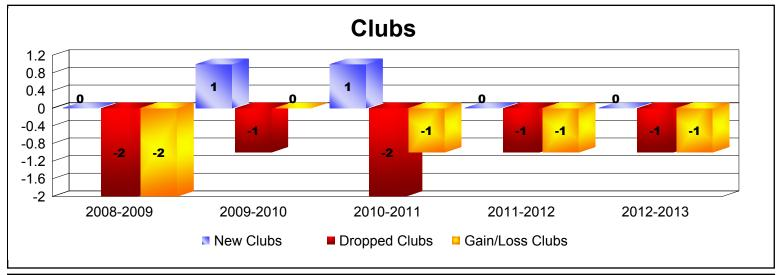
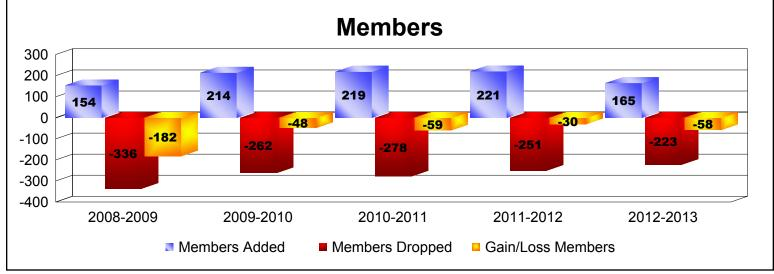
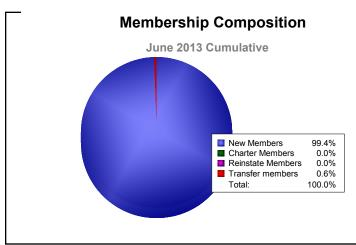
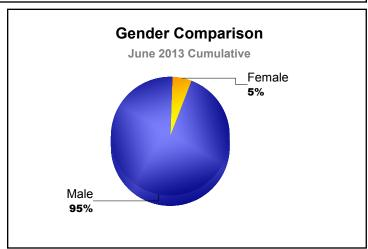
District 331 B As of June 2013 Cumulative

Year	New Clubs	Dropped Clubs	Gain/ Loss Clubs	New Members	Charter Members	Reinstate Members	Transfer Members	Total Member Added	Total Members Dropped	Gain/ Loss Members
2008-2009	0	-2	-2	144	0	7	3	154	-336	-182
2009-2010	1	-1	0	183	24	4	3	214	-262	-48
2010-2011	1	-2	-1	190	25	1	3	219	-278	-59
2011-2012	0	-1	-1	207	0	1	13	221	-251	-30
2012-2013	0	-1	-1	164	0	0	1	165	-223	-58
Average	0	-1	-1	178	10	3	5	195	-270	-75









MBR0065 Page 1 of 1 9/12/2013 11:20:01AM